## BERRYESSA UNION SCHOOL DISTRICT MEASURE U BOND DEPARTMENT 1376 PIEDMONT RD. SAN JOSE, CA 95132 408-923-1999 (OFC)

#### **ADDENDUM NUMBER 1**

# BID B-04-2020-21 Pavement Rehabilitation at Brooktree, Northwood & Toyon Schools

January 22, 2021

#### **PART 1 - GENERAL**

- a. THE FOLLOWING REVISIONS AND/OR CLARIFICATIONS SHALL BE MADE TO THE BIDDING DOCUMENTS. REVISE AND AMEND THE DOCUMENTS FOR THE ABOVE NAMED PROJECT IN ACCORDANCE WITH THIS ADDENDUM. THE BID SHALL REFLECT THESE ADDENDUM CHANGES AND EACH BIDDER SHALL MAKE REFERNCE IN THEIR BID TO THIS ADDENDUM.
- b. ALL BIDDING REQUIREMENTS AND CONTRACT DOCUMENTS SHALL APPLY TO THIS ADDENDUM AS ORIGINALLY INDICATED IN THE APPLICABLE PORTIONS OF THE CONTRACT DOCUMENTS, UNLESS OTHERWISE MODIFIED BY THIS ADDENDUM.

#### PART 2 – RESPONSES TO BID REQUESTS FOR INFORMATION

None

#### **PART 3 - PROJECT MANUAL**

Replace the following documents in the project manual with revised forms attached below

Section 00: Procurement and Contracting Requirements

Document Number: 00-4126 Document Title: Bid Form

Section: Technical Specifications
 Document Number: 06 15 40
 Document Title: Headerboards

#### PART 4 - DRAWINGS

Replace the following drawing

Detail Sheet No. 7 of 8

### **END OF ADDENDUM #1 INCLUDING REFERENCED ENCLOSURES**

#### **ATTACHMENTS:**

- 1. Document Number 00-4126 Bid Form (amended)
- 2. Technical Specification 06 15 40 Headerboards (amended)
- 3. Detail Sheet No. 7 of 8 (24X36)

#### DOCUMENT 00 41 26 (ADDENDUM NO. 1)

## **BID FORM**

Berryessa Union School District Measure U Bond Program 1376 Piedmont Road San Jose, CA 95132

applicable	opose and agree to enter into a Contract, to furnish any and all labor, materials, e taxes, equipment and services for the completion of Work described hereinafter Contract Documents:
	BID B-04-2020-21 SUMMER 2021 PAVEMENT REHABILITATION PROJECTS
	SOMMER 2021 THE EMILIAN REIMBLETT THOU TROUBE IS
for the am	nount of:
OTAL BAS	E BID:
	dollars\$
ase Bid: Gr rom page 0	rand Total of BROOKTREE, NORTHWOOD, AND TOYON - BASE BID TOTAL
DDITIVE A	ALTERNATE NO. 1 (NORTHWOOD ELEMENTARY SCHOOL):
	dollars\$
dditing, NO	PRTHWOOD ELEMENTARY SCHOOL -ALTERNATE NO. 1 TOTAL from page 00 41 26-5

Dear Board Members:

The undersigned doing business under the firm name of:

## **UNIT PRICES**

Contractor shall bid all quantities listed. Contractor is to attach the Unit Prices to this Bid Form.

BASE BID (BROOKTREE ELEMENTARY SCHOOL)					
<u>ITEM</u>	<u>DESCRIPTION</u>	QTY.	<u>UNIT</u>	UNIT COST	<u>TOTAL</u>
1.	Pulverized Existing Asphalt & Aggregate Base to a Depth of 18 Inches; Remove 6 Inches of Pulverized Base; Lime/Cement Treat to a Depth of 12 Inches and Place 6 Inch HMA	42,000	SF	\$	\$
2.	Remove & Replace (or) Install PCC Sidewalk with Integral Curb Type A2	400	SF		
3.	Remove Existing Trench Drain System & Install Polycast Trench Drain System (600 Series)	155	LF		
4.	Remove Existing Drop Inlet & Install Polycast 653SB Drop Inlet	1	EA		
4.	Remove & Replace Redwood Headerboard	420	LF		
5.	Remove & Dispose of Wooden Backstops (ballwalls)	2	EA		
6.	Remove & Dispose of Existing Ramps	6	EA		
7.	Remove Fence Fabric & Replace After Paving		LS		
8.	Remove & Dispose of PCC Post Bases		LS		
9.	New Paint Markings		LS		
10.	Allowance		LS		\$25,000
		BASE BID TOTAL: \$_		\$	

BASE BID (NORTHWOOD ELEMENTARY SCHOOL)						
ITEM	<u>DESCRIPTION</u>	QTY.	<u>UNIT</u>	UNIT COST	<u>TOTAL</u>	
1.	Pulverized Existing Asphalt & Aggregate Base to a Depth of 18 Inches; Remove 6 Inches of Pulverized Base; Lime/Cement Treat to a Depth of 12 Inches and Place 6 Inch HMA	4,350	SF	\$	\$	
2.	Pulverized Existing Asphalt & Aggregate Base to a Depth of 12 Inches; Remove 4 Inches of Pulverized Base; Lime/Cement Treat to a Depth of 8 Inches and Place 4 Inch HMA	30,500	SF			
3.	Remove & Replace PCC Sidewalk	2,450	SF			
4.	Install Integral Curb Type A2	150	LF			
5.	Remove & Replace Redwood Headerboard	875	LF			
6.	Remove & Replace HMA Berm	200	LF			
7.	Remove & Replace PCC Retaining Curb	200	LF			
8.	Remove & Dispose of PCC Driveway	870	SF			
9.	Remove Existing Utility Box & Install Christy Model B36-61D Box	2	EA			
10.	Remove Existing Utility Box & Install Christy Model B40D Box	4	EA			
11.	Remove Existing Utility Box & Install Christy Model B52-62G Box	1	EA			
12.	Remove Existing Utility Box & Install Christy Model G5 Box	4	EA			
13.	Remove Existing Benches & Install Wabash Valley 8 Foot Bench, Blue in Color, with Black Inground Legs (Model No. DS410D)	9	EA			
14.	Remove Tables, Replace & Refasten After Construction	18	EA			

BASE BID (NORTHWOOD ELEMENTARY SCHOOL)						
ITEM	DESCRIPTION	QTY.	UNIT	UNIT COST	TOTAL	
15.	Remove & Dispose of Existing Tables & Footings	6	EA			
16.	Remove & Replace Speed Bump	36	LF			
17.	Prune Tree Roots	5	EA			
18.	Remove Sign Post & Replace After Paving	1	EA			
19.	Remove Existing Sidewalk & Vegetation; Cap Off Irrigation Lines		LS			
20.	Remove Fence Fabric & Replace After Paving		LS			
21.	New Paint Markings		LS			
22.	Install Christy V64 Drop Inlet with Heavy Duty Grate	2	EA			
23.	Install 6 Inch SCH40 Drain Pipe; Connect to New and Existing Drop Inlets	80	LF			
24.	Allowance		LS		\$30,000	
		BASE BID TOTAL :	<b>\$</b>			

ALTER	ALTERNATE NO. 1 (NORTHWOOD ELEMENTARY SCHOOL)					
ITEM	<u>DESCRIPTION</u>	QTY.	<u>UNIT</u>	UNIT COST	<u>TOTAL</u>	
1.	Pulverized Existing Asphalt & Aggregate Base to a Depth of 12 Inches; Remove 4 Inches of Pulverized Base; Lime/Cement Treat to a Depth of 8 Inches and Place 4 Inch HMA	8,750	SF	\$	\$	
2.	Remove & Replace PCC Sidewalk	56	SF			
3.	Install Integral Curb Type A2	17	LF			
4.	Remove & Replace Redwood Headerboard	500	LF			
5.	Remove Existing Utility Box & Install Christy Model G5 Box	1	EA			
6.	Remove Existing Benches & Install Wabash Valley 8 Foot Bench, Blue in Color, with Black Inground Legs (Model No. DS410D)	11	EA			
7.	Remove Tables, Replace & Refasten After Construction	6	EA			
8.	Remove & Dispose of Existing Tables & Footings	1	EA			
9.	Remove Fence Fabric & Replace After Paving		LS			
10.	New Paint Markings		LS			
11.	Allowance		LS		10,000	
		ALTERNATE NO. 1 TOTAL		\$		

Berryessa Union School District Summer 2021 Paving Projects Bid B-04-2020-21 Pavement Rehabilitation

BASE	BASE BID (TOYON ELEMENTARY SCHOOL)					
<u>ITEM</u>	<u>DESCRIPTION</u>	QTY.	<u>UNIT</u>	UNIT COST	<u>TOTAL</u>	
1.	Pulverized Existing Asphalt & Aggregate Base to a Depth of 18 Inches; Remove 6 Inches of Pulverized Base; Lime/Cement Treat to a Depth of 12 Inches and Place 6 Inch HMA	20,950	SF	\$	\$	
2.	HMA Fill	500	SF			
3.	Install PCC Dumpster Pad	480	SF			
4.	Remove & Replace Redwood Headerboard	160	LF			
5.	Remove & Dispose of Parking Bumpers	16	EA			
6.	Install 4 Inch Diameter Bollards	10	EA			
7.	Remove & Dispose of Post Bases	32	EA			
8.	Remove Fence Fabric & Gates; Replace After Paving		LS			
9.	Clean Out Drywell		LS			
10.	Remove Existing Signs & Posts; Install New Accessible Bollard Sign Posts	4	EA			
11.	New Paint Markings		LS			
12.	Allowance		LS		\$20,000	
,		BASE BID TOTAL:		\$		

#### COURSE-OF-CONSTRUCTION INSURANCE REQUIREMENTS

Contractor, during the progress of the Work and until final acceptance of the Work by Owner upon completion of the entire Contract, shall maintain Builder's Risk/Course-of-Construction insurance satisfactory to the Owner, issued on a completed value basis on all insurable Work included under the Contract Documents. This insurance shall insure against all risks, including but not limited to the following perils: vandalism, theft, malicious mischief, fire, sprinkler leakage, civil authority, sonic boom, explosion, collapse, flood, earthquake (for projects not solely funded through revenue bonds, limited to earthquakes equivalent to or under 3.5 on the Richter Scale in magnitude), wind, hail, lightning, smoke, riot or civil commotion, debris removal (including demolition) and reasonable compensation for the Architect's services and expenses required as a result of such insured loss. This insurance shall provide coverage in an amount not less than the full cost to repair, replace or reconstruct the Work. Such insurance shall include the Owner, the Architect, and any other person or entity with an insurable interest in the Work as an additional named insured.

The Contractor shall submit to the Owner for its approval all items deemed to be uninsurable under the Builder's Risk/Course-of Construction insurance. The risk of the damage to the Work due to the perils covered by the Builder's Risk/Course-of-Construction insurance, as well as any other hazard which might result in damage to the Work, is that of the Contractor and the surety, and no claims for such loss or damage shall be recognized by the Owner, nor will such loss or damage excuse the complete and satisfactory performance of the Contract by the Contractor.

If written notice of the Award of Contract is mailed, faxed, or delivered to the undersigned at any time before this bid is withdrawn, the undersigned shall, within ten (10) days after the date of such mailing, faxing, or delivering of such notice, execute and deliver an agreement in the form of agreement present in these Contract Documents and give Performance and Payment Bonds in accordance with the specifications and bid as accepted.

The undersigned hereby designates as the office to which such Notice of Award o may be mailed, faxed, or delivered:	f Contract
Our Public Liability and Property Damage Insurance is placed with:	
Our Workers' Compensation Insurance is placed with:	

Circular letters, bulletins, addenda, etc., bound with the specifications or issued during the time of bidding are included in the bid, and, in completing the Contract, they are to become a part thereof.

The receipt of the following addenda to the specifications is acknowledged:

Addendum No	Date	Addendum No	Date	
Addendum No.	Date	Addendum No.	Date	
Addendum No.	Date	Addendum No.	Date	

This bid may be withdrawn at any time prior to the scheduled time for the opening of bids or any authorized postponement thereof.

A bidder shall not submit a bid unless the bidder's California contractor's license number appears clearly on the bid, the license expiration date and class are stated, and the bid contains a statement that the representations made therein are made under penalty of perjury. Any bid submitted by a contractor who is not licensed pursuant to Business and Professions Code section 7028.15 shall be considered nonresponsive and shall be rejected. Any bid not containing the above information may be considered nonresponsive and may be rejected.

#### NOTE:

Each bid must give the full business address of the bidder and be signed by bidder with bidder's usual signature. Bids by partnerships must furnish the full name of all partners and must be signed in the partnership name by a general partner with authority to bind the partnership in such matters, followed by the signature and designation of the person signing. The name of the person signing shall also be typed or printed below the signature. Bids by corporations must be signed with the legal name of the corporation, followed by the name of the state of incorporation and by the signature and designation of the chairman of the board, president or any vice president, and then followed by a second signature by the secretary, assistant secretary, the chief financial officer or assistant treasurer. All persons signing must be authorized to bind the corporation in the matter. The name of each person signing shall also be typed or printed below the signature. Satisfactory evidence of the authority of the officer signing on behalf of a corporation shall be furnished.

that the representations made in this bid are true and correct. Print or Type Name: Name of Company as Licensed: Business Address: Telephone Number: California Contractor License No.: Class and Expiration Date: State of Incorporation, if Applicable: Evidence of authority to bind corporation is attached. Dated: \_\_\_\_\_

The undersigned declares under penalty of perjury under the laws of the State of California

END OF DOCUMENT

Signed:

#### **SECTION 06 15 40 (ADDENDUM NO. 1)**

#### **HEADERBOARDS**

#### **PART 1 GENERAL**

#### 1.1 SUMMARY

- A. Includes But Not Limited To
  - 1. Providing and installing headerboards as described in Contract Documents.
- B. Related Sections
  - 1. Section 32 00 01 General Exterior Site Construction Requirements

#### **PART 2 PRODUCTS**

#### 2.1 MATERIALS

- A. Wood
  - Headerboard
    - a. 2x4 or 2x6 nominal size as specified construction-heart grade redwood for straight runs.
    - b. 1/2x4 or 1/2x6 resawn construction heart laminated with 3 layers per detail for curved sections.
  - 2. Stakes
    - a. Joints 2x6 x 18" construction heart redwood.
    - b. Field
      - i. 1x3x18" construction heart redwood.
      - ii. 2x4x18" construction heart redwood.
- B. Fasteners
  - 1. Screws galvanized No. 8 minimum
    - a. 2" for 1" stakes.
    - b. 2-1/2" for 2" stakes.
    - c. 1-1/4" for laminating benderboard.
  - 2. Nails NOT ACCEPTED

#### **PART 3 EXECUTION**

#### 3.1 PERFORMANCE

- A. Demolition
  - 1. Remove all previous headerboard and stakes in entirety.
  - 2. Remove asphalt concrete and/or base as necessary.
- B. Placement and Alignment
  - Top of new headerboard to match design elevation or surface of new paying.
  - 2. Finished elevations shall be reviewed by owners representative prior to final grading and asphalt placement.
  - 3. Align top to conform to required grade breaks for drainage.
  - 4. Place as designated in Contract Documents
  - 5. Straight alignments shall be within +/- 1/4" of stringline after paving or installation of landscape materials.
  - 6. Curved alignments shall be true arcs within +/- 2" of a true arc or designed alignment.

- 7. All joints shall be square and true. Maximum gap at joints of 1/4 inch.
- 8. No chain saw cuts allowed.
- 9. 12 foot minimum between joints on straight runs. Straight runs 20 feet or less shall be made with one piece.
- 10. Individual curved joints shall be staggered a minimum of 32 inches. 12 foot minimum individual board lengths. If curve radius is 12 feet or less, no joints allowed.

#### C. Staking

- 1. Stakes to be plumb, square and flush with back of headerboard.
- 2. Drive stakes to refusal without breaking. Replace broken or misaligned stakes.
- 3. Trim off top of stakes with a 20-30 degree downward slope from the headerboard outward. Do not damage headerboard. **Top of stakes shall be recessed to** ½ **inch below top of headerboard.** No chain saws allowed for cutting.

#### D. Fastening

- Two fasteners at each field stake.
- 2. Two fasteners on each piece for 2x4 stake. Three fasteners on each piece for 2x6 stake.
- 3. Laminated benderboard shall be fastened at 12" centers with a fastener top and bottom. Fasteners shall be 1" +/- 1/4" from edges.

#### E. Backfilling

1. Backfill headerboard to match existing landscaping materials. (i.e. topsoil, lawn sod, etc.)

#### **PART 4 PAYMENT**

A. Headerboards shall be included in the bid schedule and paid for by the lineal foot, and shall be considered full compensation for all labor, equipment, and materials required to perform the work as described herein.

#### **END OF SECTION**

NATIVE BACKFILL **FINISH FINISHED** COMPACT PER SPECS. GRADE SUBGRADE SAND SLURRY BACKFILL 4" MAX. SAND SLURRY **BACKFILL** SAND BEDDING SAND BEDDING (SEE SPECS.) (SEE SPECS.)

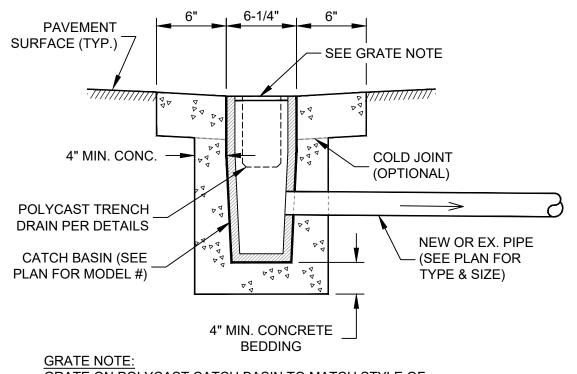
## **BACKFILL UNDER PAVEMENT**

## BACKFILL UNDER LANDSCAPE

1) "BACKFILL UNDER PAVEMENT" SHALL APPLY IN ALL AREAS OF EXISTING &/OR NEW PAVEMENT AND ADJACENT, PAVED WALKWAYS. "BACKFILL UNDER LANDSCAPE" SHALL APPLY IN ALL LANDSCAPE PLANTER AREAS AND ALL AREAS TO REMAIN UNPAVED ACCORDING TO THE PROJECT PLANS.

2) SEE PLANS FOR PIPE SIZES.

TYPICAL TRENCH BACKFILL DETAIL

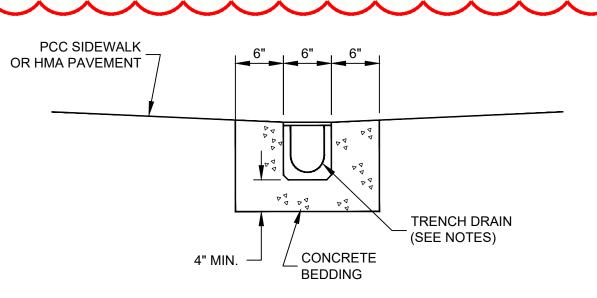


GRATE ON POLYCAST CATCH BASIN TO MATCH STYLE OF GRATE ON ADJACENT TRENCH DRAIN (UNLESS SHOWN OTHERWISE ON PLAN).

POLYCAST CATCH BASIN DETAIL

TRENCH DRAIN SHALL BE POLYCAST 600 SERIES CHANNELS (IN 2' OR 4' LENGTHS - SEE TRENCH DRAIN PROFILE). ALL SECTIONS SHALL INCLUDE POLYGUARD LIP PROTECTION.

- **DURAGUARD TRANSVERSE-SLOTTED** TRENCH DRAIN GRATE SHALL BE <del>DOUBLE STAINLESS STEEL PERFORATED</del> GRATE (PART NO. <del>DG0657R</del>), A HEEL-PROOF GRATING THAT MEETS ADA PATH OF TRAVEL REQUIREMENTS.
- ALL GRATES SHALL BE SECURED W/GRATING HOLD-DOWN DEVICE (PART NO. DA0642B).

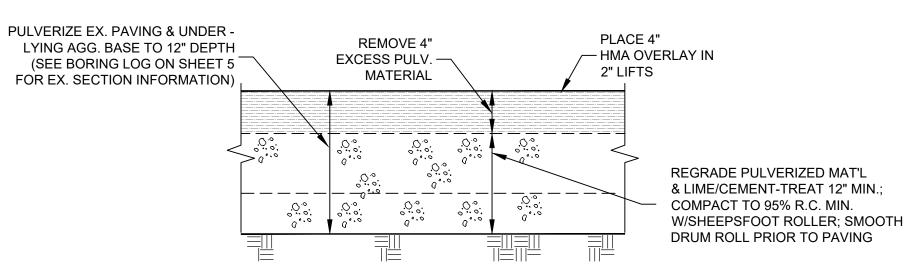


TRENCH DRAIN INSTALLATION

PULVERIZE EX. PAVING & UNDER -PLACE 6" REMOVE 6" LYING AGG. BASE TO 18" DEPTH — HMA OVERLAY IN EXCESS PULV. -(SEE BORING LOG ON SHEET 2, 3 & 5 2-3" LIFTS MATERIAL FOR EX. SECTION INFORMATION) REGRADE PULVERIZED MAT'L & LIME/CEMENT-TREAT 12" MIN.; COMPACT TO 95% R.C. MIN. W/SHEEPSFOOT ROLLER; SMOOTH DRUM ROLL PRIOR TO PAVING

- 1. UNDERGROUND SERVICE ALERT (U.S.A.) SHALL BE NOTIFIED PRIOR TO ANY EXCAVATION ON THIS PROJECT. A REFERENCE NUMBER FROM U.S.A.SHALL BE PROVIDED TO CLIENT'S REPRESENTATIVE BEFORE ANY UNDERGROUND EXCAVATION WILL BE ALLOWED.
- 2. CONTRACTOR SHALL CONTACT BERRYESSA UNION SCHOOL DISTRICT, AND SCHEDULE WATER TO BE SHUT OFF PRIOR TO LIME/CEMENT-TREATING AND TURNED ON PRIOR TO PAVING TO AVOID PAVING OVER DAMAGED IRRIGATION LINES.
- 3. SEE SPECIFICATIONS FOR SOIL TREATMENT INFORMATION.

# PULVERIZE 18", REGRADE & REMOVE 6" EXCESS MATERIAL, LIME/CEMENT TREAT 12" & PLACE 6" HMA

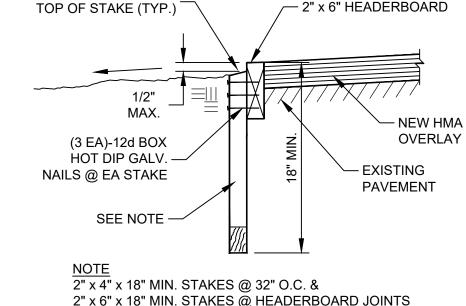


(SEE DROP INLET DETAIL)

- 1. UNDERGROUND SERVICE ALERT (U.S.A.) SHALL BE NOTIFIED PRIOR TO ANY EXCAVATION ON THIS PROJECT. A REFERENCE NUMBER FROM U.S.A.SHALL BE PROVIDED TO CLIENT'S REPRESENTATIVE BEFORE ANY UNDERGROUND EXCAVATION WILL BE ALLOWED.
- 2. CONTRACTOR SHALL CONTACT BERRYESSA UNION SCHOOL DISTRICT, AND SCHEDULE WATER TO BE SHUT OFF PRIOR TO LIME/CEMENT-TREATING AND TURNED ON PRIOR TO PAVING TO AVOID PAVING OVER DAMAGED IRRIGATION LINES.
- 3. SEE SPECIFICATIONS FOR SOIL TREATMENT INFORMATION.

PULVERIZE 12", REGRADE & REMOVE 4" EXCESS MATERIAL, LIME/CEMENT TREAT 8" & PLACE 4" HMA

15° ANGLED CUT ON



2" x 6" x 18" MIN. STAKES @ HEADERBOARD JOINTS

2x6 HEADERBOARD DETAIL

ADDENDUM NO. 1 (01/22/21)

156' (TOTAL LENGTH) 20' (SLOPED) 40' (SLOPED) 16' (NON-SLOPED) \_\_\_\_ 20' (NON-SLOPED) \_\_\_\_\_ \_\_\_\_\_\_ 20' (NON-SLOPED) \_\_\_\_\_\_ SECTIONS 601 THRU 604 SECTIONS 606 THRU 614 SECTIONS 616 THRU 624 605N 605N 605N 605N 605N 625N <del>-----></del> CATCH BASIN, POLYCAST 653SB

> TRENCH DRAIN SHALL BE POLYCAST 600 SERIES PRE-SLOPED TRENCH DRAIN IN 4' LENGTHS (UNLESS SHOWN OTHERWISE) W/DURAGARD COMPOSITE FRAME (PART NO. DG0700PE) & W/GRAY DG0675HD
> IRON SLOTTED GRATE (PART NO. <del>DG0641</del>). GRATING HOLD-DOWN DEVICE (PART NO. DA0642BH) SHALL BE USED TO SECURE GRATE IN PLACE.

TRENCH DRAIN PROFILE

/— 2" x 6" HEADERBOARD

СН

Engineering Inc

Pavement

**DISTRIC** 

SCHOOL

Z

ONO

ERRYESSA

DE

200176 NO SCALE

> VERIFY SCALE **BAR REPRESENTS** 1" ON ORIGINAL

**NOVEMBER 2020** 

7 of 8